

2006 FAIR

Motivation

Recent developments in the:

- Physical downscaling of integrated circuits
- Proliferation of microwave sources
- Growing importance of electronic warfare
- Nonlinear dynamics in circuits due to chaotic signals

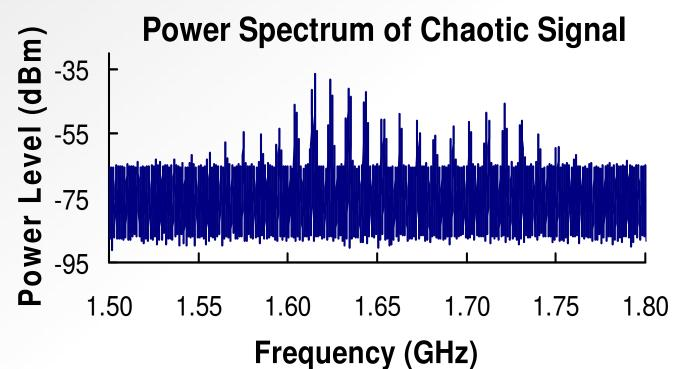
have led to the investigation of high powered microwave (HPM) wideband interference on electronics.

Is there a difference between using chaotic and coherent signals to cause disruptions in electronics?

A power supply and a high speed digital inverter were injected with chaotic and coherent HPM pulses and the effects on their outputs were compared.

TWT Oscillator

A traveling wave tube (TWT) amplifier was configured as a pulsed oscillator to generate chaotic wideband signals



The chaotic signal had a center frequency of 1.65 GHz and a 200 MHz bandwidth, which is 4 times the bandwidth needed for 'wideband' designation.

Coherent refers to a single frequency pulsed carrier.

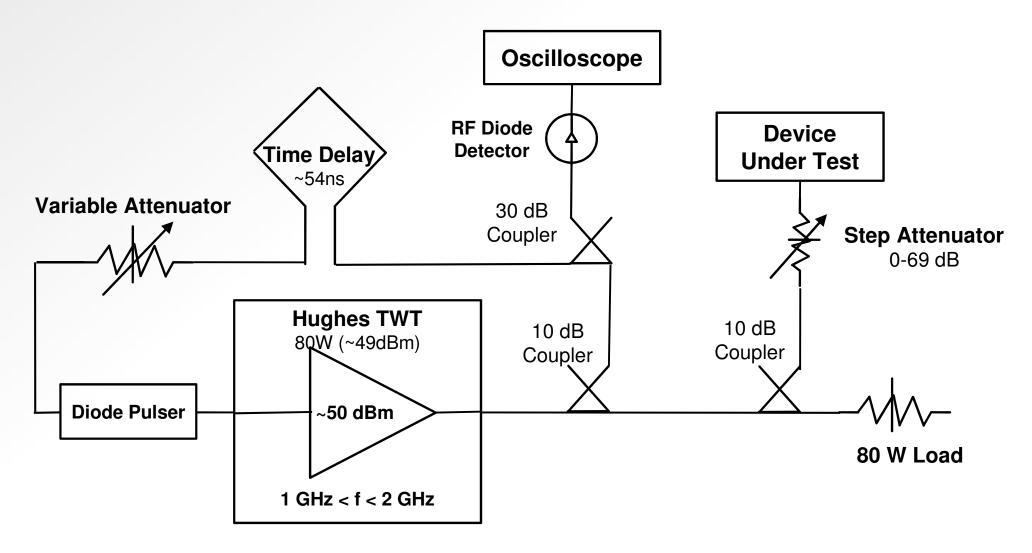
Power Supply Circuitry

Locations of susceptibility to HPM interference were identified in the circuitry of a standard ATX computer power supply.



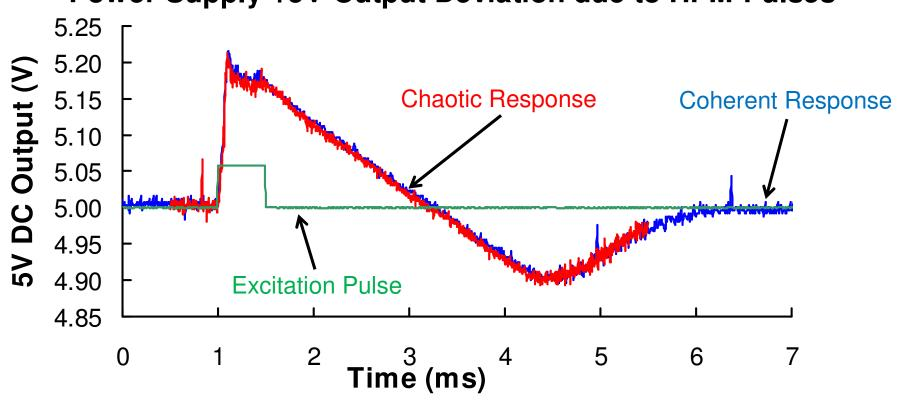
- Shutdown
- **Output Disturbances**
- No effect

A RF cable was soldered to these locations.

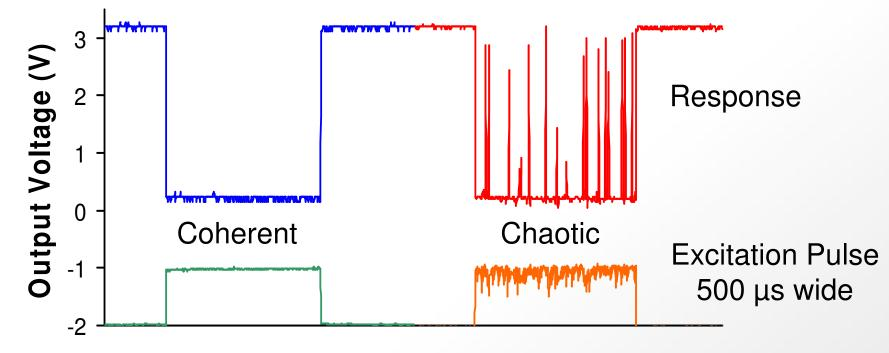


• HPM pulses of varying pulse width and power were directly injected into a power supply while monitoring DC output voltages.

Power Supply +5V Output Deviation due to HPM Pulses



High Speed Inverter Response to HPM Pulses



High Powered Microwave Wideband Interference on Electronics

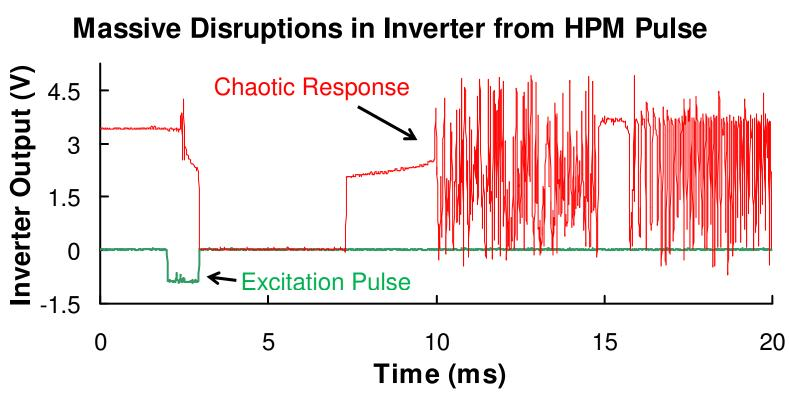
Konstantin Khrustov, Saket Vora, Todd Firestone, Dr. John Rodgers

Experimental Setup

Disturbance Results

• The disturbance response is the same for a chaotic or coherent pulse. • Injection into the voltage feedback path caused output voltage disturbances large enough to violate ATX specifications.

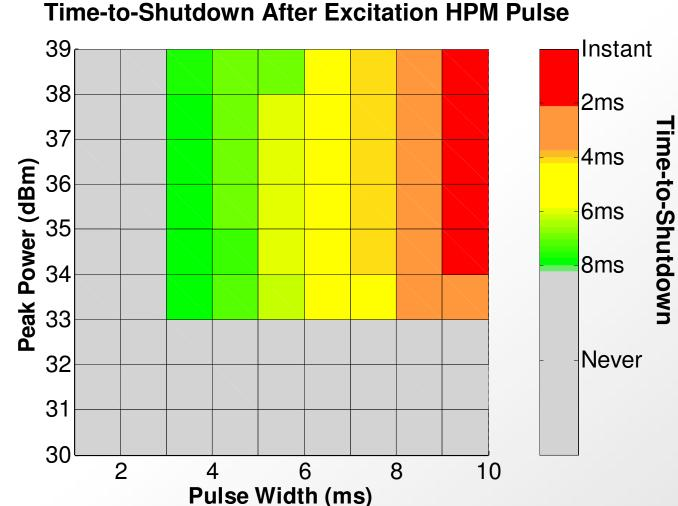
• The short parasitic RC time constants that make the inverter 'high speed' also leave it highly susceptible to chaotically modulated HPM pulses. The slower power supply circuitry is not significantly affected by the chaotic modulation.



more than 20 times the excitation pulse width.

Shutdown Results

power supply to shut down.



• The time-to-shutdown after pulse excitation is not linearly related to pulse width and peak power -

Conclusions

- Chaotic HPM pulses are more effective than coherent pulses at causing massive disruptions in
- HPM pulses can cause output voltage fluctuations and even shutdown states in standard power supplies – a catastrophic system wide failure.
- knowledge of targeted electronics not needed.

Acknowledgements

The authors would like to thank their faculty advisor Dr. John Rodgers and Ph.D candidate Todd Firestone for their guidance and support, colleagues at IREAP, and the MERIT program.

NSTITUTE FOR RESEARCH IN ELECTRONICS & APPLIED PHYSICS

• Chaotic pulses can cause prolonged erratic behavior lasting

• HPM injection into the Power Supply ON wire disrupted the 'power-on' command from the motherboard, causing the

there are distinct thresholds before effects are observed.

high speed digital circuits, resulting in corrupted data. • The wideband nature of chaotic signals enable them to disrupt a wide variety of circuits – detailed prior